The University of North Carolina at Greensboro

JACKSON LIBRARY



CQ

no. 1001

Gift of Franklin D. Holder COLLEGE COLLECTION HOLDER, FRANKLIN D. "NOGA SYKSNIVARTS." A video tape of the dance is available for consulation at the WALTER CLINTON JACKSON LIBRARY at THE UNIVERSITY of NORTH CAROLINA at GREENSBORO. (1972) Directed by: Miss Virginia Moomaw. Pp. (9)

"NOGA SYKSNIVARTS" is a non-literal dance in which kinetic qualities and design are the main materials developed in the work. The music used was Stravinsky's Agon. The natural division of the music fell into twelve sections, thus the work was composed into these twelve sections. The sections are contrasted to each other with kinetic qualities and design, and also in the relationships established in the different groupings of people in various sections. The work employs both ballet and modern technique, thus is neither ballet nor modern, but a dance in which a rich wealth of movement is at the hands of the choreographer. The work is performed by eight dancers; four males, four females. The costumes used in the work were abstractions of the human rib cage. The color scheme used in the costumes were: three in red on yellow, three in black on brown, and two in brown on orange.

"NOGA SYKSNIVARTS"

by

Franklin D. Holder

A Thesis Submitted to
the Faculty of the Graduate School at
The University of North Carolina at Greensboro
in Partial Fulfillment
of the Requirements for the Degree
Master of Fine Arts

Greensboro 1972

Approved by

Verquia Moonaus Thesis Adviser

APPROVAL SHEET

This thesis has been approved by the following committee of the Faculty of the Graduate School at The University of North Carolina at Greensboro.

Thesis Adviser Duquea Moomau

Oral Examination Committee Members

The waster Lancher

July 6 1972 Date of Examination

AGON

by Igor Stravinsky

Published by: Music Makers Pub. New York

Recording by: RCA LSC 2879 Stereo

ACKNOWLEDGMENTS

It is with sincere appreciation and gratitude that I would like to thank the following:

MISS VIRGINIA MOOMAW for her help and guidence during the construction of my work.

MISS JOANNE LUNT for her help in the video taping of my work.

The dancers of NOGA SYKSNIVARTS for their help in working with me ${\boldsymbol \cdot}$

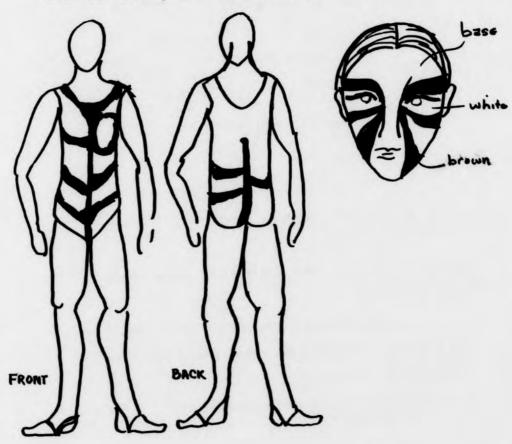
TABLE OF CONTENTS

									P	age
										1
COSTUMES										2
LIGHTING DESIGN										
STAGE AND LIGHTING	CU	ES.					•	•	•	7
DUOMOGRAPHIC DATA.										9

COSTUMES

The costumes were leotards and tights which were dyed and then painted with acyrlic paint. Three costumes were dyed straw yellow and painted with red acyrlic paint. Three costumes were dyed brown and painted with black acyrlic paint. Two costumes were dyed orange and painted with brown acyrlic paint.

The make-up was also part of the costume and was used by all eight dancers.



LIGHTING DESIGN

Lighting Symbols

-

- Light stand holding 6" Lecos

V

- 6" Fresnel

1

- 6" Lecol

0000

- 8'x8" Strip lights or borders



 Overhead and special spots (Fresnels) focused straight down.

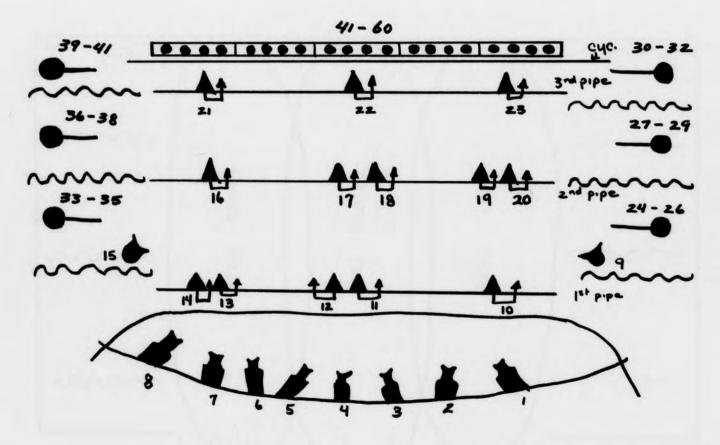


- Special areas

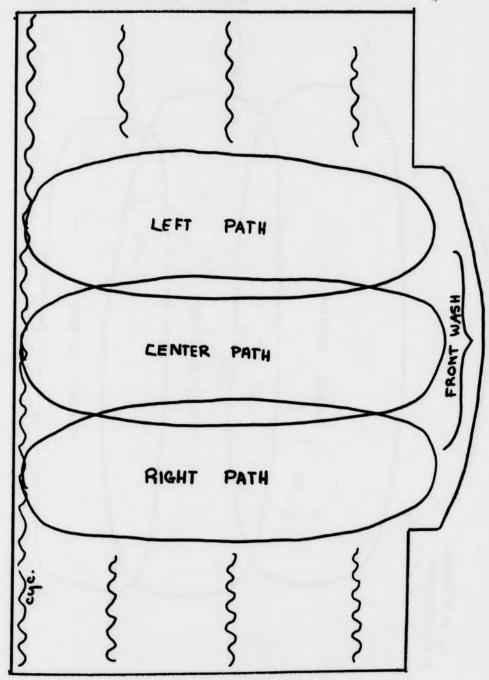
Gels

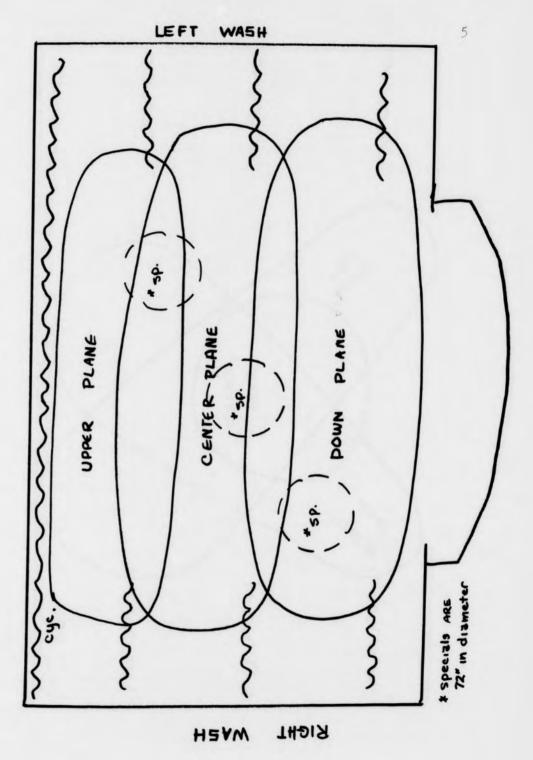
R= Roscelene C= Cinemoid

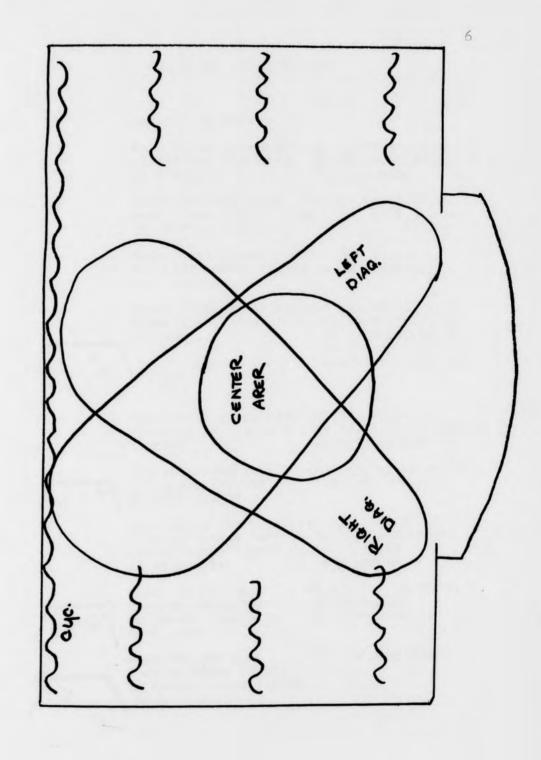
- C 805 Straw- Instrument numbers: 24,27,30,33,36,39
- R 725 Green- Instrument numbers: 25,28,31,34,37,40, 43,46,48,52,54,57, 61
- R 854 Steel Blue- Instrument numbers: 26,29,32,35,38, 41,42,45,48,51,53, 56,60,1,3,5,7.
- R 843 Amber- Instrument numbers: 13,18,19,
- R 825 No color Pink- Instrument numbers: 2,4,6,8,14, 11,10,16,20 21,22 23,
- R 860 Red Instrument numbers: 9,12,19,41,44,47,50, 53,56,59,



LIGHTING PLOT TAYLOR THEATRE







STAGE AND LIGHTING CUES

CUES	
1 -	Curtain up fast
2 -	When curtain up music -1,6,7,21,30,39,41, starts and lights up 44,47,50,53,56,59. in 1 count. up 7 points.
3 -	Three dancers enter -2,8,5,23,10,24,20, down stage left lights 11, up 7 points. up in 8 counts.
3a -	four dancers enter right- 3,4,14,15, and left center lights up up 7 points. in 8 counts.
4-	three girls in triangle-43,46,48,52,54,57, formation lights up in 61,14,16,18,20,21, 16 counts. 22,23,24,27,30,32, 36,39. up 5 points. everything else out
5 -	when first girls slap -41,44,47,50,53, floor lights up in 8 56,59,18. up 10 points counts.
5a-	group divided into20,13, up 10 points two groups lights 18 out up in 8 counts.
6-	when two girls bourree-1,3,5,7,24,27,30, from off stage left to 32,36,39,42,45,48, center stage lights up 51,53,56,60. in 16 counts.
7-	when two men come from up stage left to center lights up in 1 count. -2,4,6,8,9,41,44,47, 50,53,56,59. up 10 points
**************************************	when two men come -15, up 10 points from up stage right to center stage lights up in 1 count.

8a-	when four men move around girl in silence lights up in 1 count	-24,27,30,32,36,39, ee 13,20,10, up 7 points 9,15, out
9 -	when everyone moves to center stage light up in 16 counts.	-18,43,46,48,52,54, ss 57,61, up 10 points
10-	when two girls slap floor lights up in 1 count	-24,27,30,34,37,40, 2,4,6,8, up 7 points
11-	when all move to cent stage lights up in 7	er - 18 up 7 points counts everything else out
11a-	when group breaks and makes four duets lights up in 16 count	24,27,30,34,37,40. up 7 points
12-	when two girls bourre up stage right lights up in 16 counts	e-25,28,31,33,36,39, 41,44,47,50,53,56, 59. up 7 points 1,2,3,4,5,6,7,8. up 5 points
13-	when music ends light black out in 1 count	s
14-	bows	- bow lights up full
15-	fast curtain	

PHOTOGRAPHIC DATA

Distance of camera to stage; Forty-six feet

Ligthing: Regular studio lighting with additional stage lights.

Camera Make and Number; Sony Video Camera AVC 3200

Lens: Sony Television Zoom Lens 16-64m.,1:2.8 with aperture set to the full position.

Process: Stationary placement of the camera supported on a tripod.

Tape Size: Sony Video Tape V-31, 380m., 1240 feet long, 1/2 inch wide.

Videocorder (deck) Make and Number; Sony Videocorder AV 3600.

Sound Process: Microphones placed fifteen feet from tape recorder.