Measuring preschool learning engagement in the laboratory

By: Simone E. Halliday, Susan D. Calkins, and Esther M. Leerkes

Halliday, S. E., Calkins, S. D., & Leerkes, E. M. (2018). Measuring preschool learning engagement in the laboratory. Journal of Experimental Child Psychology, 167, 93-116.

Made available courtesy of Elsevier: https://doi.org/10.1016/j.jecp.2017.10.006

© Elsevier. Reprinted with permission. This version of the document is not the version of record.

EXAMPLE 1 This work is licensed under a <u>Creative Commons Attribution</u>-NonCommercial-NoDerivatives 4.0 International License.

Abstract:

Learning engagement is a critical factor for academic achievement and successful school transitioning. However, current methods of assessing learning engagement in young children are limited to teacher report or classroom observation, which may limit the types of research questions one could assess about this construct. The current study investigated the validity of a novel assessment designed to measure behavioral learning engagement among young children in a standardized laboratory setting and examined how learning engagement in the laboratory relates to future classroom adjustment. Preschool-aged children (N = 278) participated in a learning-based Tangrams task and Story sequencing task and were observed based on seven behavioral indicators of engagement. Confirmatory factor analysis supported the construct validity for a behavioral engagement factor composed of six of the original behavioral indicators: attention to instructions, on-task behavior, enthusiasm/energy, persistence, monitoring progress/strategy use, and negative affect. Concurrent validity for this behavioral engagement factor was established through its associations with parent-reported mastery motivation and preacademic skills in math and literacy measured in the laboratory, and predictive validity was demonstrated through its associations with teacher-reported classroom learning behaviors and performance in math and reading in kindergarten. These associations were found when behavioral engagement was observed during both the nonverbal task and the verbal story sequencing tasks and persisted even after controlling for child minority status, gender, and maternal education. Learning engagement in preschool appears to be successfully measurable in a laboratory setting. This finding has implications for future research on the mechanisms that support successful academic development.

Keywords: Learning engagement | School readiness | Academic achievement | Early childhood | Validity | Laboratory observation

Article:

Introduction

Children's learning behaviors play an important role in promoting successful academic and school outcomes (Appleton et al., 2008, Kagan et al., 1995). Learning engagement during early childhood may be particularly critical because early engagement may predict both future levels of engagement (Ladd & Dinella, 2009) and trajectories of academic growth through elementary school (Bulotsky-Shearer and Fantuzzo, 2011, Li-Grining et al., 2010, McClelland et al., 2000). Understanding the development of learning engagement and the mechanisms that support it may in turn provide important information about processes of school adjustment. To assess these mechanisms, it is necessary to have instruments that can validly measure learning engagement prior to school entry in diverse contexts and through diverse means. However, current methods of measuring learning engagement during early childhood are primarily restricted to teacher report or classroom observation, each of which may be influenced by the reporter or the context and may be restrictive for investigators conducting research within a laboratory setting. A laboratory measure of learning engagement, therefore, may help to broaden our understanding of the individual psychological processes and mechanisms supporting this construct. The goal of this study was to examine the validity of a novel measure designed to assess behavioral learning engagement in young children and investigate whether laboratory-measured learning engagement in preschool is associated with classroom measures of school adjustment in kindergarten.

Engagement during learning, variously labeled by terms such as school engagement, approaches to learning, and learning engagement, can be conceived of as a multidimensional construct that operates at the affective, cognitive, and behavioral levels, although most work has focused on the behavioral aspects (Fredricks, Blumenfeld, & Paris, 2004). Affective engagement describes how much a child likes school and is interested in learning, whereas cognitive engagement describes a child's effort and investment as well as deep strategic thinking. These levels of engagement tend to be internal processes that are difficult to observe.

In contrast, behavioral engagement broadly refers to observable actions, particularly those that denote active participation and focused involvement. During early childhood, these behaviors may be characterized by focused on-task behavior, attention during instructions, rule adherence, and the contribution of questions or observations at appropriate times. As children advance through school, initiating active involvement, participating in extracurricular learning activities, and remitting work punctually may also become important indicators of behavioral engagement (Mahatmya, Lohman, Matjasko, & Farb, 2012). Although these three dimensions of learning engagement may be distinct theoretically, they are often difficult to tease apart empirically because behavioral engagement can also encompass the behavioral manifestations of engagement at the affective and cognitive levels in the form of expressed enjoyment, enthusiasm, and strategic behavior. Behavioral engagement, therefore, is the broadest and most readily measured aspect of engagement and may be particularly useful when studying the development of learning processes in children.

Learning engagement is often compared to motivation. These two processes are related but distinct constructs, with motivation conceived of as more abstract and engagement as more concrete (Appleton et al., 2008, Finn and Zimmer, 2012, Newmann et al., 1992). In other words, whereas motivation refers to internal drives, engagement is the behavioral, cognitive, and affective result of these drives (Reeve, 2012). As Appleton et al. (2008) concluded, motivation is

necessary but not sufficient for engagement to occur. As such, one would expect children's mastery motivation, defined as the psychological drive to independently master a skill or solve a problem (Morgan, Harmon, & Maslin-Cole, 1990), to be associated with their engagement in the learning process. Children who are more driven to learn and complete challenging tasks should be more likely to derive pleasure from the tasks, exert strategic effort, and focus their behavior into productive, task-focused engagement.

Learning engagement is also a critical factor in children's successful transition to school. According to the National Education Goals Panel, a child's approach toward learning is one of the five key abilities most important for early learning and development (Kagan et al., 1995). It is necessary for children to adopt appropriate attitudes and habits that will allow them to benefit from their cognitive competencies and actively apply their acquired skills. Behavioral engagement specifically may increase the amount of time children interact with learning materials in meaningful ways and provide more opportunities for learning to occur. Behaviorally engaged children may also develop more positive relationships with teachers, who may in turn provide greater support and instruction. Behavioral learning engagement, therefore, is an important process for researchers to understand and accurately measure during early childhood.

Behavioral engagment may also help to reinforce subsequent engagement. For example, behavioral engagement may result in greater opportunities for success, which may in turn promote feelings of pleasure, pride, and social camaraderie with teachers and classroom peers (affective engagement) as well as more effortful focus and challenge seeking (cognitive engagement). Positive feelings and increased effort may in turn facilitate greater behavioral engagement. In support of these hypotheses, Ladd and Dinella (2009) found that behavioral and affective engagement fostered growth in one another through early elementary school. This is particularly important given that behavioral and affective engagement both have been associated with greater school success throughout the later school years (Connell et al., 1994, Furrer and Skinner, 2003, Marks, 2000, Reschly and Christenson, 2006, Voelkl, 1997). Thus, early childhood may be a particularly important developmental period during which to examine learning engagement because children's engagement at or before their transition to school may not only determine their initial adjustment to school but also initiate cycles of future engagment and academic success.

Given the importance of learning engagement, it is critical that we have a variety of appropriate methodologies to properly and thoroughly measure it. Currently, the most common method of measuring learning engagement during early childhood is through teacher-report questionnaires. One commonly used set of questionnaires is the Learning Behaviors Scale (LBS; McDermott, Green, Francis, & Stott, 1999) and the related Preschool Learning Behaviors Scale (PLBS; McDermott, Green, Francis, & Stott, 2000). The PLBS has demonstrated robust correlations between leaning behaviors and achievement outcomes within the preschool year (McDermott et al., 2012, Vitiello et al., 2011) as well as longitudinally through early elementary school (McDermott, Rikoon, & Fantuzzo, 2014). A more recent measure from the same group of researchers is the Learning-to-Learn Scales (LTLS; McDermott et al., 2011), which was designed to more accurately measure developmental change and better distinguish different aspects of engagement. This measure uncovered seven subscales: strategic planning, effectiveness motivation, interpersonal responsiveness in learning, vocal engagement in learning,

sustained focus in learning, acceptance of novelty and risk, and group learning. These subscales conceptually fall within the broad dimensions of behavioral, cognitive-behavioral, and affective-behavioral engagement and were empirically associated with better academic skills.

Several other teacher-rating scales measuring learning engagement and related constructs have also demonstrated positive relations with achievement. For example, the work-related skills subscale of the the Cooper–Farran Behavioral Rating Scales measured during kindergarten demonstrated predictive associations with academic acievement through the second grade (McClelland et al., 2000) and sixth grade (McClelland, Acock, & Morrison, 2006). Another method of assessing engagement is through classroom observations conducted by trained researchers. Research using these observational methodologies has also supported the association between engagement and success. For example, using the Child Observation in Preschools protocol, Nesbitt, Farran, and Fuhs (2015) found that learning behaviors during the spring and winter of preschool not only predicted later math and reading but also mediated the effects of executive functions on achievement.

Both teacher questionnaires and classroom observations provide important information about children's behavioral engagement within the ecologically relevant classroom setting. However, each method has its own set of constraints. Specifically, teacher ratings are subject to some amount of bias and may more accurately assess teachers' perceptions of children. This may be particularly problematic if all other study variables, including measures of academic performance, are also derived from the same teacher's report. Although experimenter ratings are subject to bias as well, a multi-informant framework may help to eliminate systematic error associated with a single rater's responses. Moreover, for researchers whose work is laboratory based, adding a teacher questionnaire or classroom observation may be challenging. This may be particularly true for researchers who work with broad community samples that would require working in many schools at once. Finally, when assessing learning engagement among preschool children specifically, these methods might not work well for children who do not attend a formal prekindergarten program. Even among children who do attend preschool or daycare, the great variation in academic rigor among these programs may make it difficult to compare teacher reports or classroom observations across children from different programs.

A laboratory assessment would help to minimize the potential problems associated with teacher report and classroom observations and may provide a nuanced version of engagement that is different from what is measured in the classroom. For example, measuring engagement in the laboratory may limit the influence of any positive or negative associations that children may have with their current classroom. Because children may be engaged in school (e.g., enjoy participating and being social) while unengaged in academic tasks or vice versa (Stipek, 2002), a laboratory measure may isolate task learning engagement from classroom engagement more generally and may help the field to draw more precise conclusions about the mechanisms that support school adjustment and achievement. Finally, a laboratory measure of learning engagement would help to further research investigating the relations between engagement and other constructs more easily measured in a laboratory or home setting such as parenting behavior, executive functioning, and emotion regulation. Investigating how these processes may influence engagement may eventually guide the development of early interventions to help support early engagment and subsequent school success.

Extant laboratory tasks measuring engagement-related processes such as mastery motivation and on-task behavior are generally insufficient in providing a rich depiction of children's engagement. For example, motivation in young children is classically operationalized by persistence on a laboratory task, often measured by total or proportion of time spent occupied with that task (Deci et al., 1993, Frodi et al., 1985, Morgan et al., 1990). Although time on-task during a challenging laboratory task at 3 years of age was predictive of future academic achievement in kindergarten (Mokrova, O'Brien, Calkins, Leerkes, & Marcovitch, 2013), measuring on-task behavior in this way obfuscates any differences in engagement when task difficulty changes and, therefore, ignores potentially important variation in effort and reaction to challenge. This methodology also fails to capture children's emotional responses to success or the energy with which children conduct their actions. Furthermore, these simple coding systems may overlook instances of perseveration, whereby a child may be casually task focused but engaged in repetitive or thoughtless behaviors.

Observable indicators of learning engagement

To contend with these issues, we developed a laboratory-based, obervational learning engagement assessment. The behavioral indicators we selected were derived by consulting current empirical literature on learning behaviors in young children and broad theories of learning engagment (e.g., Appleton et al., 2008, Birch and Ladd, 1997, Connell and Wellborn, 1991, Fredricks et al., 2004), as described below. The final coding structure consisted of seven indicators of engagement: attention to instructions, on-task behavior, persistence, monitoring progress and strategy use, enthusiasm and energy, positive affect, and negative affect.

Attention to instructions

Paying attention to an instructor while instructions are being given is both a prosocial behavior and a necessary step for the successful completion of a task. However, this may be particularly challenging for young children; more than 45% of kindergarten teachers reported that children entered their classroom with difficulty in following directions (Rimm-Kaufman, Pianta, & Cox, 2000). Paying attention requires children to recruit several regulatory skills that are rapidly developing during this stage of development (Blair & Diamond, 2008). Specifically, they must inhibit any impulse to interact with task materials before instructions are given, speak over the instructor, or attend to other task-irrelevant stimuli while sustaining focus on the instructor and task-relevant stimuli. These attentional skills are crucial for scholastic and academic success (Duncan et al., 2007, McClelland et al., 2013). In addition, attentiveness to one's instructor is a sign of compliance, which in itself is discussed as an indicator of behavioral engagement among both older children (Finn, Pannozzo, & Voelkl, 1995) and younger children (Birch & Ladd, 1997). Compliant and cooperative behavior is a clear demonstration of willingness or ability to engage in the learning task. As such, paying attention to instructions is an important indicator of learning engagement in young children.

On-task behavior

On-task behavior is perhaps the most basic form of behavioral engagement; a child who is ontask is inherently engaged even if the task-directed behavior is only mildly effortful. During independent learning tasks, remaining on-task requires many of the same skills needed to successfully attend to instructions, such as attentional focus and behavioral compliance, but involves less social salience. Because working independently was another prevalent problem reported by kindergarten teachers (Rimm-Kaufman et al., 2000), remaining on-task during these learning contexts seems to be a similarly challenging task for young children and, therefore, may be an important source of variability in behavioral engagement at this developmental period.

Persistence

Persistence may be conceived as the maintenance of on-task behavior and effort even when a task is particularly challenging or boring. As such, it has been conceptualized as a component of effortful control (Eisenberg et al., 2004) as well as a way of operationalizing mastery motivation in young children (Morgan et al., 1990). Persistence in a learning context is a conceptually integral element of engagement and an important facilitator of successful academic outcomes (Andersson and Bergman, 2011, McClelland et al., 2013, McDermott et al., 2014). To learn, children must persevere when challenged and remain focused even when the educational task is no longer inherently enjoyable. As such, this is a key element of behavioral engagement.

Monitoring progress and strategy use

Strategically and flexibly selecting strategies, asking meaningful questions, and accepting help when necessary all are indicators of cognitive engagement or self-regulated learning (Cleary and Zimmerman, 2012, Pintrich and De Groot, 1990). According to self-regulated learning theory, children must be able to self-monitor, self-evaluate, and respond to their progress while working on learning tasks (Zimmerman, 1990). Although the cognitive processes that underlie such strategic planning become much more advanced during the school years (Diamond, 2013, Zelazo, 2015), younger children are also capable of engaging in self-regulated learning (Pintrich & Zusho, 2002). Indeed, behavioral manifestations of these cognitive processes are reflected in some preschool questionnaires such as the Learning Strategy subscale of the PLBS (McDermott et al., 2012) and the Strategic Planning subscale of the LTLS (McDermott et al., 2011). The observable manifestations of a planful and flexible approach to learning tasks, therefore, should add important information about children's level of engagement because it highlights the quality of children's learning behavior when on-task.

Enthusiasm and energy

Enthusiasm has been defined as an important element of affective engagement in several classic conceptualizations of engagement (Connell and Wellborn, 1991, Stipek, 2002) because it connotes a level of enjoyment on the part of children. However, enthusiasm may also be a sign of behavioral engagement as well; signs of enthusiasm, such as sitting up straight rather than slouching and expressing eagerness rather than reluctance, all are behavioral indicators of engagement. Furthermore, because enthusiasm may be more observable than other forms of affective engagement, such as interest, it may be a particularly useful metric on which to evaluate children's level of affective-behavioral learning engagement.

Positive affect

A child's positive emotional reaction to learning and general attitude while completing learning tasks is also an important indicator of affective-behavioral engagement (Connell and Wellborn, 1991, Jimerson et al., 2003). Developing positive interactions with learning is an important task during early childhood (Mahatmya et al., 2012), and adopting a favorable attitude rather than a negative one about school is an early and important aspect of engagement (Ladd, Buhs, & Seid, 2000). Although enjoyment and interest may be internal, behaviorally manifested positive affect while engaged in a task, such as excitement when presented with a novel puzzle or pride following a small success, can inform researchers about these processes. However, despite the positive associations demonstrated between children's school liking and school adjustment (Ladd and Dinella, 2009, Ladd et al., 2000), expressed positive affect may have a more complicated relation with overall engagement because it may also disrupt focus and impede on-task behavior. For example, Denham et al. (2012) found that more emotionally positive 4-year-old children were rated by their teachers as concurrently less engaged and suggested that highly positive behaviors may be considered boisterous and off-task. Thus, it is less clear whether observed positive affect will cohere with the other indicators of observed learning engagement.

Negative affect

Some engagement theorists consider affective engagement to encompass all affective reactions to learning, including negatively valanced emotions such as sadness, anxiety, and frustration (Connell & Wellborn, 1991). In addition, behavioral manifestations of negative affect may also be directly conflictive with behavioral engagement. For example, the expression of frustration may include disruptive behaviors, such as pushing task materials away, which are in themselves considered indicative of poor behavioral engagement (Finn et al., 1995). Negative affect may also take on other disengaged manifestations such as folding one's arms and complaining. Although functional theories of emotion argue that negative emotions such as anger can be motivating (Keltner, Haidt, & Shiota, 2006), more intense expressed negative affect may be counterproductive for adaptive engagement with learning.

Learning engagement tasks

In addition to a more nuanced coding scheme, appropriate laboratory tasks that mimic learning contexts are also needed. Although some researchers have developed more complex coding schemes to measure children's engagement, the tasks during which children were observed were not learning based. For example, Berhenke, Miller, Brown, Seifer, and Dickstein (2011) measured children's emotions and task behaviors while children were engaged during impossible puzzles. Because these puzzles were not solvable in the allotted amount of time and not designed to include a learning component, they are not analogous to educational contexts and, therefore, do not measure engagement with learning specifically.

We designed tasks to center around a mathematics-oriented and literacy-oriented learning goal to mimic activities that typically occur in a classroom. The Tangrams task, which may help to teach children about spatial relationships, taps children's visuospatial and problem-solving skills.

Children must be able to match shaped blocks into pictures of shapes on a template, recognize when a shape does not correctly fit, identify when a shape must be turned or flipped, and reason how to put two or more shapes together in order to make a bigger shape. Story sequencing is used in classrooms to help teach reading comprehension, story telling, and temporal ordering. Children must pay close attention to the pictures presented and find clues to help them determine the order of story events (e.g., see that a glass is full in one picutre but empty in another). Finally, children must be able to articulate the basic premise of the story by focusing on key elements of each story card. Both the Tangrams and Story tasks require children to pay close attention to task materials, think critically, and monitor their performance, just as they would need to do in a classroom setting. Children must also be able to attend to and retain information because each task involves an initial teaching component, similar to classroom instruction, that provides children with information to help them solve subsequent trials (e.g., how to flip a parallelogram, how to identify key elements in story cards). Finally, because each task involves increasingly difficult trials, children should eventually get to a task that poses a challenge and, therefore, requires greater effort and persistence.

This cross-domain paradigm is another benefit of the current design given that many current measures of engagement do not specify the target or source of engagement but rather ask broad questions about school in general. This does not allow the respondent or observer to specify differencees in engagement across academic domains (i.e., mathematics, literacy) (Fredricks & McColskey, 2012). By investigating engagement across two tasks, we hoped to determine whether observable learning engagement operates similarly across academic domains.

The current study

The goal of the current study was to investigate a novel laboratory measure of learning engagement and assess both the concurrent and predictive validity of this measure among preschool-aged children by assessing associations with motivation, academic achievement, and learning behaviors measured in the classroom. We hypothesized that, within task, behavioral learning engagement would cohere into a single behavioral engagement factor. We also compared the fit of a single cross-domain factor model of learning engagement (i.e., indicators from both tasks loading onto a single factor) to a domain-specific, two-factor model in which learning engagement in Story and learning engagement, during both the Tangrams and Story tasks, would be concurrently related to children's pre-academic skills and parents' reports of children's mastery motivation and longitudinally associated with children's classroom learning behaviors and academic performance in both math and reading during kindergarten. We specifically tested kindergarten academic performance and learning behaviors through teacher report to compare scores from this laboratory measure with children's functioning in a real-world learning setting.

Method

Participants

This study was part of a larger longitudinal study, the School Transition and Readiness (STAR) Project, investigating trajectories of early academic success. Children (N = 278) and their primary caregivers from a mid-sized city in the southeastern United States participated. During the first wave of data collection, children ranged in age from 46 to 70 months (M = 56.38 months, SD = 4.69), were approximately split on gender (54.9% female), and were racially diverse (30.0% African American, 59.2% European American, 1.8% Asian, and 9.0% multiracial; 6.9% Hispanic). Primary caregivers (268 mothers and 10 fathers) were on average 35 years of age (SD = 6.35), and 28.8% had completed a graduate degree, 31.8% completed a 4year college degree, 10.8% completed a 2-year college degree, 18.1% completed some college, and 10.5% earned a high school diploma or less. Average income-to-needs ratio, calculated by dividing the total family income by the appropriate poverty threshold, was 2.11 (SD = 1.41). Approximately 1 year following their first laboratory visit, 249 children (M = 79.8 months of age, SD = 3.86) returned for follow-up assessments.

During this second wave of data collection, 243 parents provided permission to contact their children's teachers. A total of 155 teachers completed questionnaires for 222 children. The majority of teachers (90%) reported on 1 or 2 children, and 16 teachers (10%) reported on 3 to 5 children. Sensitivity analyses indicated that nesting within classroom did not affect teacher ratings of individual children. Two children were held back in school for 1 year, so kindergarten teacher data were collected for these children 2 years after their initial laboratory assessment.

Procedure

Families were scheduled for laboratory visits that lasted approximately 2 h and included several tasks assessing self-regulation and social-cognitive understanding. During the visit, children were videotaped completing several tasks with an experimenter while primary caregivers completed a series of questionnaires. Families were invited back to the laboratory approximately 1 year after the initial visit. At both visits, children were first administered the Woodcock– Johnson III scales, followed by the Tangrams and Story tasks. Between the Woodcock–Johnson III and the learning engagement tasks, children were asked to put on a set of heart rate stickers and an electroencephalogram net as well as to complete two short baseline tasks (i.e., a 2-min neutral video and a 1-min statue game). During the second point of data collection, parents were also asked permission to contact children's kindergarten teachers. Teachers were contacted via email and asked to complete a series of questionnaires using Qualtrics during the spring semester of the kindergarten year. Families were compensated \$50 for their time at the pre-kindergarten visit and \$75 at the kindergarten visit, and teachers were compensated \$75. Children also selected a small toy to take home at the completion of each visit.

Preschool measures

Demographics

Primary caregivers provided information about their family, including family income, mother's highest level of education, and child's gender, race, and ethnicity. Child minority status, obtained for 277 children, was coded as White non-Hispanic children (n = 164) and all other children (n = 113).

Learning engagement

Children were observed during two learning-focused tasks, a Tangrams task and a Story sequencing task, designed to mimic a classroom experience. Each task comprised a short tutorial followed by a sequence of increasingly difficult trials administered by an experimenter. During Tangrams, which lasted 10 min or until the most difficult puzzle was completed, children were shown how to fit wooden shapes into two-dimensional pictures of shapes on a laminated piece of paper, how to appropriately flip a parallelogram, and how to combine blocks to make larger shapes in the absence of internal guiding lines. Children were then presented with puzzles of increasing difficulty (i.e., missing an increasing number of internal lines) and instructed to ask for help if needed. The Story task followed a similar format whereby the experimenter demonstrated how to put picture cards in order from beginning, middle, to end in order to make a complete story and then instructed children to complete subsequent stories on their own. Stories increased in difficulty in the following order: one story composed of three cards, two stories mixed together composed of three cards each, and one story composed of four cards. This task ended after 8 min elapsed or the most difficult story had been completed. For both tasks, children were expected to work autonomously, and experimenters provided only minimal help when requested or if children appeared to be struggling for longer than 15 s. Redirection was provided if children were off-task for more than 15 s or tried to get out of their seat. All children took the full 10 min on the Tangrams task, with no children making it through the last puzzle. Approximately 65% of children finished all Story trials at or within 8 min.

Children's behavior was coded on seven dimensions, each rated on a Likert scale ranging from 1 (no indication of behavior) to 5 (high indication of behavior) (see Appendix for full coding scheme). Attention to instructions measured how attentive children were during the initial task description and other interactions with the experimenter. Low-scoring children might handle the task materials in task-irrelevant ways while the experimenter was speaking or refuse to answer the experimenter's questions. High-scoring children would focus attention on the experimenter and relevant materials and actively respond to the experimenter by nodding. On-task behavior was based on children's maintained focus on task materials, task-relevant actions, and the amount of time children remained task oriented. Energy/enthusiasm assessed how interested or eager children appeared to be in the task and how energetic versus passive they were while engaging. Low scorers might move sluggishly or work while slumped in seat or with head in hand, whereas high scorers might eagerly begin each new trial or express interest (e.g., "Can I try?"). *Persistence* measured whether children maintained engagement even when the task became demonstrably difficult. Persistent children tried to figure out the problem themselves without deferring to the experimenter and remained fully committed throughout. *Monitoring* progress/Strategy use assessed how flexible children were in their strategy use and how aware they appeared to be of specific problems or progress. Strategic behaviors included focusing on specific problems rather than aimlessly moving task materials around the table, checking work before claiming completion, asking for help on a specific problem, and using feedback in constructive ways. Finally, positive affect assessed the amount and intensity of physical and verbal cues of pleasure and enjoyment, whereas *negative affect* assessed frustration, anger, annoyance, and sadness. Behavioral coding was conducted independently for the Tangrams and Story tasks.

Two trained experimenters, a graduate student and a research assistant, completed all coding. Coders were trained under the initial supervision of a principal investigator by watching 4 Story and 6 Tangrams videos together and coming to a consensus on all codes. To remain consistent, coders reconvened to jointly code 4 additional videos each of Story and Tangrams throughout the duration of coding. Reliability was calculated on 42 double-rated cases. For Tangrams, intraclass correlation coefficients (ICCs) for individual ratings ranged from .70 to .84 (mean ICC = .79). For Story, ICCs ranged from .78 to .91 (mean ICC = .85) (see Table 1).

	N	ICC	Min	Max	Mean	SD	Skew (SE)	Kurtosis (SE)
Learning engagement: Tangrams		•		•				
Attention to instructions	278	.70	1	5	4.22	0.86	-0.95 (0.15)	0.38 (0.29)
On-task behavior	278	.77	1	5	4.28	0.87	-1.09 (0.15)	0.57 (0.29)
Enthusiasm/Energy	277	.79	1	5	3.31	0.77	0.17 (0.15)	-0.07 (0.29)
Persistence	278	.84	1	5	3.87	1.06	-0.72 (0.15)	-0.17 (0.29)
Monitoring progress/Strategy use	278	.83	1	5	3.86	0.87	-0.52 (0.15)	0.00 (0.29)
Positive affect	277	.82	1	5	2.35	0.92	0.62 (0.15)	0.39 (0.29)
Negative affect	277	.82	1	5	1.77	0.89	1.10 (0.15)	0.76 (0.29)
Learning engagement: Story								
Attention to instructions	278	.83	1	5	4.23	0.89	-1.15 (0.15)	1.12 (0.29)
On-task behavior	278	.90	1	5	4.30	0.94	-1.35 (0.15)	1.28 (0.29)
Enthusiasm/Energy	277	.81	1	5	3.14	0.81	0.11 (0.15)	0.23 (0.29)
Persistence	278	.91	1	5	3.95	1.23	-0.81 (0.15)	-0.59 (0.29)
Monitoring progress/Strategy use	277	.91	1	5	3.96	1.08	-0.68 (0.15)	-0.52 (0.29)
Positive affect	277	.78	1	5	2.17	0.94	0.85 (0.15)	0.59 (0.29)
Negative affect	277	.82	1	5	1.59	0.95	1.73 (0.15)	2.52 (0.29)
Mastery motivation	275	n/a	2.06	3.78	3.00	0.29	0.08 (0.15)	0.34 (0.29)
Pre-math skills	278	n/a	72	149	109.17	11.99	-0.07 (0.15)	0.27 (0.29)
Pre-literacy skills	278	n/a	70	183	105.84	13.93	1.42 (0.15)	6.74 (0.29)
Classroom learning behaviors	222	n/a	-0.38	1	0.64	0.31	-1.30 (0.16)	1.22 (0.33)
Math performance	222	n/a	1	5	3.61	0.94	-0.19 (0.16)	-0.25 (0.33)
Reading performance	222	n/a	1	5	3.43	1.20	-0.29 (0.16)	-0.78 (0.33)

Table	1.	Descriptive statistics.	
I GOIC		Descriptive statistics.	

Mastery motivation

Primary caregivers completed the Instrumental Competence Scale for Children (COMP; Adler & Lange, 1997), an 18-item questionnaire designed to assess child motivation and mastery orientations. Items indicated the degree to which a child exhibited specific behaviors (e.g.,

"finishes tasks and activities," "actively uses resources for help and information," "shows exploratory behavior") on a 4-point Likert scale ranging from 1 (*strongly disagree*) to 4 (*strongly agree*). Prior maternal reports on this measure demonstrated good test–retest reliability over a 6week interval (r = .77, p < .001) (Lange, Mackinnon, & Nida, 1989), and a teacher version of this scale predicted children's reading and math achievement in kindergarten (Howse, Calkins, Anastopoulos, Keane, & Shelton, 2003). Total scores were calculated by averaging items, with higher scores reflecting greater mastery motivation. In the current study, Cronbach's α for the total score was .75.

Pre-academic skills

Two scales of the Woodcock–Johnson III (WJ III; Woodcock, McGrew, & Mather, 2001) were administered to measure academic skills before the start of formal schooling. Pre-literacy was measured by the Letter–Word Identification subscale, which assesses symbolic learning and reading identification skills, and pre-math was measured by the Applied Problems subscale, which measures analytic and mathematic problem solving. Problems of increasing difficulty were administered until both basal and ceiling levels were obtained. Normed standard scores were calculated based on children's age at administration (Schrank & Woodcock, 2003).

Kindergarten measures

Classroom learning behaviors

The Learning Behaviors Scale (McDermott, 1999, Rikoon et al., 2012) was used to measure children's approaches to learning (e.g., competence motivation, discipline/persistence, cooperation, emotion control). Kindergarten teachers indicated the prevalence of learning-related behaviors through 29 items measured on a 3-point Likert scale. The scale has demonstrated good internal consistency, convergent and divergent validity, and predictive validity regarding children's school adjustment (McDermott, 1999, Rikoon et al., 2012). In the current study, the total mean score was calculated (Cronbach's $\alpha = .91$) and reversed such that higher scores indicated more adaptive classroom behavior.

School performance

Teachers evaluated children's school performance on the Mock Report Card (MRC; Pierce, Hamm, & Vandell, 1999). Teachers were asked to report on children's reading, oral language, written language, math, social studies, and science performance on a 5-point scale (where $1 = below \ grade \ level$ and $5 = excellent/above \ grade \ level$). Previous research has identified math and reading as the best indicators of academic functioning in early elementary school (Pierce et al., 1999) and has focused exclusively on these two domains (Pierce, Bolt, & Vandell, 2010). Math and reading scores on the MRC have also demonstrated large correlations with standardized measures of achievement (Pierce et al., 2010). Because the math and reading domains were also most analogous to our preschool measures of achievement on the WJIII, we narrowed our focus to these two domains in the current study.

Analyses

Focal analyses were conducted using Mplus (Version 7.31; Muthén & Muthén, 2015). Parameters were estimated using full information maximum likelihood (FIML) to account for missing data. Three primary caregivers failed to complete the COMP scale and one did not provide demographic information; one child did not receive scores for enthusiasm/energy, positive affect, negative affect, and strategy use due to a problem with video recording; and kindergarten teacher data were absent for 58 children.

Confirmatory factor analysis (CFA), fit to include ordinal indicators, was used to test the construct validity of the behavioral learning engagement factor during the Tangrams and Story tasks. Model fit was evaluated by examining the root mean square error of approximation (RMSEA) and the comparative fit index (CFI). RMSEA values less than or equal to .08 are generally considered reasonable, whereas values under .05 are considered good. Values equal to or above .95 are considered excellent for the CFI. To test whether each task represented a distinct dimension of learning engagement, we compared a two-factor model (i.e., Tangrams and Story as separate but correlated factors) with a one-factor model combining both tasks into one learning engagement construct.

We then estimated a series of structural models to test concurrent and predictive validity. Each model included learning engagement during preschool with pathways to endogenous preschool (concurrent validity) or kindergarten (predictive validity) outcomes. Analyses were conducted separately for Tangrams and Story in order to assess whether each task was useful in predicting child outcomes on its own. In all models, endogenous variables were controlled for basic demographic information, including maternal education, child gender, and minority status. These models were evaluated by the same fit indices used to assess the CFA models.

Results

Bivariate correlations

Descriptive statistics for all study variables can be viewed in Table 1. Correlations among the seven observed learning engagement behaviors were small to moderate in size. All significant associations were positive except associations with negative affect, all of which were negative. In Tangrams, positive affect was not significantly correlated with persistence or negative affect. Significant correlations ranged from .16 to .73, and the strongest associations were between persistence and both on-task behavior and monitoring progress/strategy use (see Table 2). Associations among learning engagement indicators all were significant during the Story paradigm (Min |r| = .15, Max |r| = .76, p < .05; see Table 2). Similar to the Tangrams task, the strongest associations were between on-task behavior and both persistence and monitoring progress/strategy use, and the weakest correlations were between positive affect and both on-task behavior and negative affect.

During both the Tangrams and Story tasks, attention to instructions, enthusiasm/energy, persistence, and monitoring progress/strategy use significantly correlated with all preschool and kindergarten variables, as expected. On-task behavior during the Story task was also significantly positively correlated with all outcome variables, whereas on-task behavior during the Tangrams

task was positively correlated with all outcomes except math performance in kindergarten. During the Story task, positive affect was significantly positively associated with preschool literacy and negative affect was significantly negatively correlated with all outcome variables except kindergarten math performance. Indicators of positive affect and negative affect during the Tangrams task were not correlated with any outcome variable.

		1	2	3	4	5	6	7	8	9	10	11	12	13	14	15	16	17	18	19	20	21	22
1	Gender	_																					
2	Maternal education	02	_																				
3		.02	25**																				
4	Attention to	.18**	.21**	23**																			
	instructions (S)																						
5	On-task behavior	.13*	.20**	28**	.61**	–														<u> </u>			
	(S)				<u> </u>					<u> </u>													
	Enthusiasm/Energy	.17**	.18**	17^{**}	.52**	.57**	⊢ '													1 1			1
	(S)				<u> </u>					L										\mid		 	
_		.10	.27**	25**			.60**	<u> </u>		 										<u> </u>			
	8	.10	.29**	33**	.57**	.72**	.56**	.82**	-											1			1
	progress/Strategy																			i ¹			1
	use (S)				**	*	**	- 1**	**	└───								'	└── '	↓ '	↓		_
	Positive affect (S)								.26**	-								'	<u> </u> '	└── ′	──┤		⊢
	Negative affect (S)	15	14	.12	38**	54^{**}	47**	66**	54**	18^{**}								'	<u> </u> !	└── └			\vdash
		.11	.19**	21**	.47	.40**	.31**	.39**	.45	.12*	28**	—											1
	instructions (T)	1.5*	1.4*		4 1 **	.54**	20**	1 6**	.43**	11	22**	5 0**						'		├ ───	├ ──┤		\vdash
		.15*	.14	11	.41	.54	.30**	.46**	.43	.11	33**	.50	-							1			1
	(T) Enthusiasm/Energy	07	.07	08	26**	.23**	50**	.31**	22**	.35**	27**	25**	.38**					<u> </u> '	\vdash	┝──┘	┟──┤		\vdash
	(T)																						
_		.12*	.11	07	.35**	.44**	.28**	$.48^{**}$.11	45**	.45**		.45**	_								
	0	.11	.17**	18^{**}	.34**	.40**	.25**	.42**	.45**	.09	29**	$.48^{**}$.57**	.41**	.67**	_				i ¹			1
	progress/Strategy																			i ¹			1
	use (T)	1.4*					20**		1 =*	70**		**		10**	1.0*	10**		'	└── '	↓ '	↓		\vdash
			09							.53**	02					.18**	-	'	ا ــــــ ا	└── └	├ ──		\vdash
	Negative affect (T)	08	05 $.21^{**}$	05	22^{**} 28**	29^{**}	18^{**}	34^{**}				32^{**}	41^{**}	34**	49^{**}		11			├ ───	├ ──┤		\vdash
		.12	.21	11	.28	.24**	.20**	.29**	.28**	.11	20^{**}	.17**	.18**	.18**	.21**	.26**	.07	10		i ¹			1
	motivation (Pre-k) Pre-math skills	.07	.35**	33**	20**	.29**	27**	.34**	.44**	.10	15*	20**	20**	.21**	.30**	$.40^{**}$	10	10	26**	┝──┘	┝──┦	l	\vdash
	(Pre-k)																						
	2	.12*	.39**	07	.26**	.23**	.33**	.28**	.30**	.14*	23**	$.20^{**}$.20**	.24**	.16**	.16**	.07	09	.23**	.52**	-		1
	(Pre-k)				<u> </u>					<u> </u>													
	Classroom learning	.18**	.19**	21**	.25**	.32**	.28**	.37**	.38**	.09	19**	.15*	.24**	$.17^{*}$.24**	.29**	.01	11	.23**	.33**	.23**		
	behaviors (K)		de alte	deale	ala ala	dente		ata ata						sh	ata ata	ala ala		ļ'		-			\square
	Math performance (K)									.05	09						.09	04	.29**	.40**	.39**	.31**	Γ
		.06	.32**	12	.25**	.29**	.32**	.32**	.33**	.10	14*	.19**	$.18^{**}$.19**	$.18^{**}$.22**	.06	.00	.32**	.46**	.55**	.39**	.69**
	performance (K)																						

Table 2. Correlations among all study variables.

Note. S, Story; T, Tangrams; Pre-k, preschool; K, kindergarten. *p < .05; **p < .01.

There were also significant correlations among the learning engagement indicators and the three potential covariates: gender, maternal education, and minority status. In Story, attention to

instructions, on-task behavior, and enthusiasm/energy were significantly associated will all three covariates, such that higher scores were related to being female, having a mother with higher education, and being a non-minority. Higher scores on persistence and monitoring progress/strategy use in Story were also associated with higher maternal education and non-minority status, and positive affect was associated with being female. In contrast, greater negative affect was associated with being male and lower maternal education. In Tangrams, higher scores on attention to instructions and monitoring progress/strategy use were associated with higher maternal education were associated with higher maternal education and non-minority status, greater on-task behavior was related to being female and higher maternal education, and greater persistence and positive affect were associated with being female. Neither enthusiasm/energy nor negative affect during Tangrams was associated with any of the covariates.

Confirmatory factor analysis

Tangrams

Overall fit for the one-factor model including all seven indicators was poor, $\chi^2(14) = 126.831$, p < .001, RMSEA = .170, 90% confidence interval (CI) [.144, .198], CFI = .942. Standardized factor loadings were acceptable for all indicators except positive affect ($\lambda = .29$), indicating potential misidentification. Given this small factor loading and the low correlations between positive affect and the other observed indicators, analyses were repeated, this time omitting positive affect from the model. Fit for this model was good, $\chi^2(9) = 15.684$, *ns*, RMSEA = .052, 90% CI [.000, .093], CFI = .996 (see Table 3).

	Factor loading	Standard error	Standardized loading
Tangrams	·	·	·
Persistence	1.00	.00	.94
Attention to instructions	.66	.05	.61
On-task behavior	.90	.04	.84
Monitoring progress/Strategy use	.85	.04	.80
Enthusiasm/Energy	.62	.06	.58
Negative affect	61	.05	57
Story			
Persistence	1.00	.00	.97
Attention to instructions	.74	.04	.72
On-task behavior	.90	.02	.88
Monitoring progress/Strategy use	.93	.02	.91
Enthusiasm/Energy	.78	.03	.76
Negative affect	76	.04	74

Table 3. CFA factor loadings.

Story

Identical analyses were conducted on learning engagement indicators from the Story task. As with data from Tangrams, the full one-factor model including all seven indicators fit the data poorly, $\chi^2(14) = 129.339$, p < .001, RMSEA = .172, 90% CI [.146, .200], CFI = .974, and the standardized factor loading of positive affect on learning engagement was relatively small ($\lambda = .45$). When analyses were repeated without positive affect in the model, overall fit was good, $\chi^2(9) = 22.571$, p < .01, RMSEA = .074, 90% CI [.036, .112], CFI = .997 (see Table 3).

Based on these results, positive affect was removed from the model, and the remaining six indicators—attention to instructions, on-task behavior, enthusiasm/energy, persistence, monitoring progress/strategy use, and negative affect—were used to create the learning engagement construct in both the Tangrams and Story tasks. This construct demonstrated good internal consistency during the Tangrams task (Cronbach's $\alpha = .84$) and Story task (Cronbach's $\alpha = .90$).

Dimensionality across tasks

To test whether the two tasks represent distinct dimensions, a multidimensional model was compared with a unidimensional model wherein all 12 indicators (6 from each task) explained a single learning engagement factor. The multidimensional model, $\chi^2(47) = 75.217$, p < .001, RMSEA = .046, 90% CI [.025, .065], CFI = .995, fit the data better than the unidimensional model, $\chi^2(48) = 464.303$, p < .001, RMSEA = .177, 90% CI [.162, .191], CFI = .927, suggesting that the tasks should remain as two separate scales. The two factors correlated with one another by .61. Given that this study was primarily interested in the validity of each task on its own rather than their comparative influence on a set of outcomes, behavior during Tangrams and Story was analyzed separately in subsequent analyses.

Concurrent validity

To assess the associations between behavioral learning engagement in both Tangrams and Story with concurrent pre-academic skills and mastery motivation in preschool, a set of structural equation models (SEMs) was fit to the data. Overall fit for the Tangrams model was acceptable, $\chi^2(41) = 76.406$, p < .001, RMSEA = .056, 90% CI [.036, .075] CFI = .982, and all hypothesized effects were significant. As reported in Fig. 1 and Table 4, learning engagement predicted mastery motivation, pre-math, and pre-literacy skills, such that greater engagement during Tangrams was associated with greater motivation and better pre-math and pre-literacy skills. Mothers with higher education had children who demonstrated greater mastery motivation and better pre-math skills and pre-literacy skills. Minority status was associated with lower pre-math skills, and girls tended to outperform boys on pre-literacy. Key pathways remained significant over and above the effects of these covariates, and the strongest effect sizes were found for pre-math and pre-literacy.

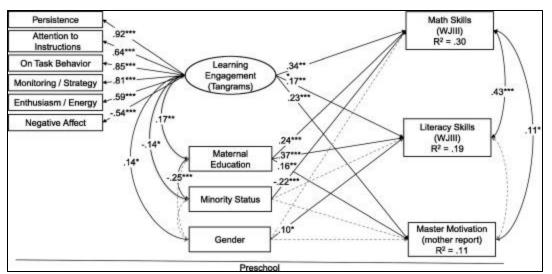


Fig. 1. Structural equation model testing concurrent validity of the learning engagement factor during Tangrams task. Values are standardized coefficients. p < .05; p < .01; p < .01; p < .001.

To test this model using learning engagement data collected during the Story task, a second model was fit, $\chi^2(41) = 66.314$, p < .01, RMSEA = .047, 90% CI [.025, .067], CFI = .994. As with Tangrams, greater learning engagement during Story predicted greater mastery motivation and better pre-math and pre-literacy skills. Furthermore, maternal education was positively associated with pre-math skills, pre-literacy skills, and mastery motivation, and being a minority was negatively associated with pre-math skills but positively associated with pre-literacy skills (see Fig. 2 and Table 4).

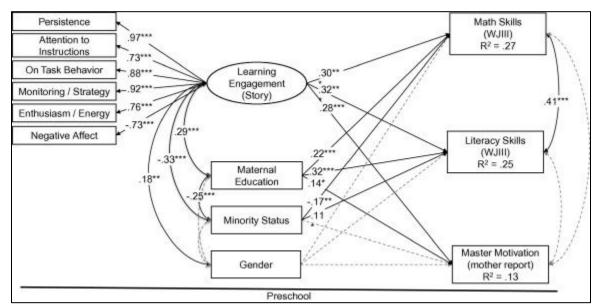


Fig. 2. Structural equation model testing concurrent validity of the learning engagement factor during Story task. Values are standardized coefficients. p < .05; p < .01; p < .01; p < .001.

	Tangrams	Story					
Path			Standardized estimate	Estimate	SE	Standardized estimate	
Preschool outcomes	·	•			•		
$LE \rightarrow Mastery motivation$	0.07***	0.02	.23	0.08^{***}	0.02	.28	
$LE \rightarrow$ Pre-math skills	4.36***	0.79	.34	3.75***	0.74	.30	
$LE \rightarrow$ Pre-literacy skills	2.57**	0.77	.17	4.58***	0.71	.32	
Maternal education \rightarrow Mastery motivation	0.03**	0.01	.16	0.02^{*}	0.01	.14	
Maternal education \rightarrow Pre-math skills	1.68***	0.34	.24	1.55***	0.34	.22	
Maternal education \rightarrow Pre-literacy skills	3.03***	0.43	.37	2.64***	0.43	.32	
Minority status \rightarrow Mastery motivation	-0.02	0.03	04	0.01	0.04	.01	
Minority status \rightarrow Pre-math skills	-5.30***	1.20	22	-4.19**	1.26	17	
Minority status \rightarrow Pre-literacy skills	1.24	1.48	.04	3.14*	1.50	.11	
Gender \rightarrow Mastery motivation	0.05	0.03	.09	0.04	0.04	.07	
Gender \rightarrow Pre-math skills	0.64	1.18	.03	0.48	1.23	.02	
Gender \rightarrow Pre-literacy skills	2.91*	1.34	.10	1.95	1.38	.07	
Kindergarten outcomes							
$LE \rightarrow Classroom$ learning behaviors	0.07**	0.03	.22	0.10***	0.03	.30	
$LE \rightarrow Math performance$	0.17*	0.07	.17	0.24**	0.07	.25	
$LE \rightarrow Reading performance$	0.23*	0.10	.18	0.39***	0.09	.32	
Maternal education \rightarrow Classroom learning behaviors	0.02	0.01	.11	0.01	0.01	.08	
Maternal education \rightarrow Pre-math skills	0.07*	0.03	.13	0.06	0.04	.10	
Maternal education \rightarrow Pre-literacy skills	0.20***	0.05	.28	0.16***	0.04	.23	
Minority status \rightarrow Classroom learning behaviors	-0.10^{*}	0.04	15	-0.06	0.04	10	
Minority status \rightarrow Pre-math skills	-0.25	0.13	13	-0.15	0.13	08	
Minority status \rightarrow Pre-literacy skills	-0.07	0.16	03	0.09	0.16	.04	
Gender \rightarrow Classroom learning behaviors	0.09*	0.04	.15	0.08	0.04	.13	
Gender \rightarrow Pre-math skills	-0.14	0.12	08	-0.19	0.12	10	
Gender \rightarrow Pre-literacy skills	0.09	0.15	.04	0.01	0.15	.00	

Table 4. SEM path coefficients.

Note. LE, learning engagement. **p* < .05; ***p* < .01; ****p* < .001.

Predictive validity

Another set of SEM models was run to analyze the associations between learning engagement in Tangrams and Story with subsequent academic performance and classroom learning behaviors in

kindergarten. The Tangrams predictive model, $\chi^2(41) = 61.451$, p < .05, RMSEA = .042, 90% CI [.017, .063], CFI = .988, revealed significant pathways between learning engagement and teacher-reported math performance, reading performance, and classroom learning behaviors. The three covariates in the model also influenced kindergarten outcomes. Higher maternal education predicted better math and reading performance, and both being female and being a non-minority predicted better learning behaviors (see Fig. 3 and Table 4).

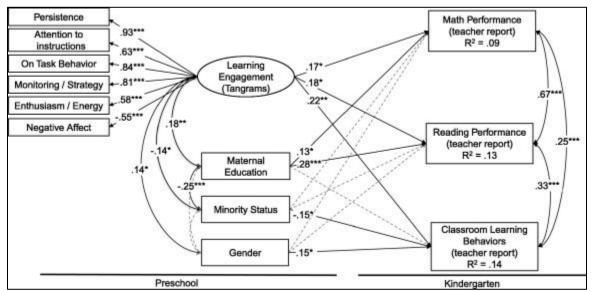


Fig. 3. Structural equation model testing predictive validity of the learning engagement factor during Tangrams task. Values are standardized coefficients. ${}^{*}p < .05$; ${}^{**}p < .01$; ${}^{***}p < .001$.

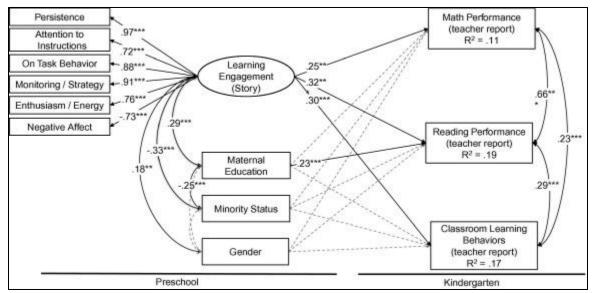


Fig. 4. Structural equation model testing predictive validity of the learning engagement factor during Story task. Values are standardized coefficients. ${}^{*}p < .05$; ${}^{**}p < .01$; ${}^{***}p < .001$.

Similar results were found in the Story model, $\chi^2(41) = 58.177$, p < .05, RMSEA = .039, 90% CI [.009, .060], CFI = .996. Learning engagement during Story demonstrated direct effects on math

and reading performance and classroom learning behaviors, such that greater engagement predicted better math and reading and more engaged classroom behaviors. Furthermore, higher maternal education was associated with better reading performance. Minority status and gender were not related to any kindergarten outcome in this model (see Fig. 4 and Table 4).

Discussion

Learning engagement is important for the successful transition to school (Kagan et al., 1995, Ladd and Dinella, 2009), and having a wide range of valid measures of engagement that may best suit various kinds of research is important. A laboratory assessment of engagement offers an alternative to current methodologies and may allow for novel ways to examine the mechanisms that underlie both the development of early engagement and the role of engagement in promoting achievement throughout the school years. The current study has established construct, concurrent, and predictive validity for this new method of measuring behavioral learning engagement through laboratory observation during two semi-structured tasks.

Among the seven behavioral indicators selected to best summarize behavioral learning engagement in young children, attention to instructions, on-task behavior, enthusiasm/energy, persistence, monitoring progress/strategy use, and negative affect demonstrated strong associations with one another. CFA conducted with these six indicators revealed good to adequate fit for a one-factor model of learning engagement, measured during both the Tangrams and Story paradigms. This finding supports the hypothesis that behavioral learning engagement can effectively be observed in the laboratory and indicates that it can successfully be captured by a single construct.

These six indicators all provide important information about learning engagement and together create a complex construct that can inform researchers about how children behave while participating in learning tasks. This measure, thus, is an improvement over existing laboratory assessments of engagement that consider a smaller scope of behaviors. Furthermore, the design of this measure allows for more specific operationalization of learning engagement. First, the learning and problem-solving demands of the tasks used in the current study help to establish that this measure is assessing engagement with learning, not task engagement more broadly. Second, observing engagement in the laboratory setting helps to isolate children's engagement with learning tasks from engagement within their classroom, which may be influenced by preexisting social experiences.

In contrast to the original hypotheses, positive affect was not strongly associated with many of the other observable engagement behaviors, and the CFA models that included positive affect yielded poor fit for both the Tangrams and Story paradigms. One reason for this may have been that the current tasks were largely nonsocial and, therefore, might not have encouraged the expression of positive emotion. It is possible that some children experienced task enjoyment, pride, and interest internally but did not manifest these emotions behaviorally. In addition, the expression of positive affect may have a more nuanced relation with behavioral engagement than originally hypothesized; although positive affect is an indicator of task enjoyment, certain positive emotions such as overexcitement may actually disrupt focused involvement (Pekrun & Linnenbrink-Garcia, 2012). Accordingly, greater positive affect has been associated with poorer

effortful control (Kochanska, Murray, & Harlan, 2000) and greater behavior problems in children (Eisenberg et al., 1996). Thus, for a child to be fully behaviorally engaged in the moment, positive affect may need to be down-regulated or delayed. Additional research is needed to further understand the association between positive affect and observed learning engagement among preschoolers.

It is notable that the pattern of associations among these engagement indicators was similar across the Tangrams and Story tasks. This suggests that behavioral learning engagement operates similarly across verbal and nonverbal domains during this developmental period and that behavioral learning engagement may best be conceptualized as a general approach to learning rather than something more content specific. However, a test of multidimensionality did suggest that the two tasks represent different dimensions that are best analyzed separately rather than combined into a single scale. As such, considering the task in which learning behaviors were measured may be important. Whether this multidimensionality is due to differential academic domains or other measurement differences between the tasks warrants further investigation. In either case, the generalization of learning engagement across tasks suggests that this construct is not solely dependent on the specifications of a single task.

The construct of behavioral learning engagement during both the Tangrams and Story tasks demonstrated good concurrent and predictive validity even after controlling for parent and child demographics, including child gender, minority status, and maternal education. As hypothesized, behavioral learning engagement in preschool was positively associated with children's concurrent pre-literacy and pre-math skills as well as parents' report of children's mastery motivation. These associations between the current measure of learning engagement and both academic skill and motivation are consistent with prior literature and theory (Appleton et al., 2008, Finn and Zimmer, 2012, Newmann et al., 1992, Reeve, 2012).

Behavioral learning engagement in preschool was also predictive of children's kindergarten math and reading performance and classroom learning behaviors, as reported by children's teachers. Not only do these findings demonstrate the predictive validity of the current measure and the potential long-term effects of behavioral learning engagement, they also establish the relation between learning engagement measured in a laboratory setting with learning behaviors and academic performance in the classroom. Although learning may occur in many different contexts during early childhood, the classroom is important because it is an environment specifically dedicated to formal learning activities. Thus, the cross-context associations between the current measure of learning engagement and both achievement and classroom learning engagement provide evidence that our measure is assessing qualities that generalize beyond the laboratory context.

Given these results, the current measure is a promising new way of assessing behavioral learning engagement. As an alternative to classroom measures of engagement and simpler laboratory assessments, this measure may provide opportunities for researchers to examine the construct in novel ways and in relation to a broader range of other factors.

Limitations and future directions

Some limitations of this study must be acknowledged. First, although our sample was racially and economically diverse and matched the demographics of the city in which assessment took place, follow-up studies testing this measure among lower-income children specifically may be particularly useful because the transition to school may be uniquely challenging for low-income children (Janus & Duku, 2007). Second, although structured laboratory measures allow more control and standardization than classroom observations, they are less naturalistic. The laboratory environment differs in many ways from a classroom. For example, classroom learning is often done within group settings among other peers and with greater distractions. Although children worked while seated next to an experimenter, the current tasks were primarily nonsocial and may have influenced children's behaviors. For example, more social tasks may have elicited more expressive positive affect from children who appeared neutrally content to independently work during the current tasks. In addition, in a laboratory, children might feel uncomfortable in an unfamiliar setting with a novel adult experimenter. Laboratory measures, thus, are less ecologically valid than both teacher reports and classroom observations. However, this study demonstrates that engagement in the laboratory is longitudinally associated with children's behaviors in the classroom, as reported by teachers. This suggests that the current measure may have some degree of ecological validity.

It is also important to consider aspects of learning engagement that might not be easily observed such as engagement at the affective and cognitive levels. Because the current measure was based on observation, it assesses only behavioral manifestations of learning engagement. However, we may also consider affective and cognitive engagement through children's self-report on their experiences with a learning task, thoughts about school, and preferences for challenge. Moreover, certain aspects of internal engagement, such as effort, stress, and pleasure, may be assessed through physiological or neural measures. Although the current measure incorporates behavioral manifestations of affective engagement (enthusiasm, positive/negative affect) and cognitive engagement (monitoring progress/strategy use), assessing these processes specifically may improve our understanding of children's learning engagement as a whole.

Further research is also needed to demonstrate the longitudinal stability and relevance of this learning engagement factor. Studies should investigate whether behavioral learning engagement in preschool maintains a similar structure in kindergarten, first grade, and beyond and whether it continues to correlate with classroom measures of achievement and engagement. Assuming that this construct does hold together during future years of assessment, this measure may also help researchers to elucidate the mechanisms that foster strong levels of engagement in young children. Understanding the development of learning engagement may in turn help inform prevention and intervention programming targeted at high-risk children who may demonstrate low engagement with learning.

Conclusion

The current study suggests that learning engagement can successfully be measured in a laboratory environment and supports the important role that early engagement plays with learning has in subsequent achievement and learning-related behaviors. The new measure established by this study provides a novel method of measuring learning engagement and offers an alternative to teacher-report questionnaires and classroom observation. Thus, this measure

may be particularly useful for researchers who want to concentrate resources on laboratory assessments and may be sampling children who attend educationally diverse preschool programs. The current study provides evidence for the construct validity of this measure and demonstrates its concurrent and predictive validity. Based on these results, these behavioral learning engagement laboratory tasks and coding scheme appear to be a strong assessment tool that will give researchers new ways to investigate the predictors and consequences of learning engagement during early childhood. Given the importance of learning engagement for both early and later school success, this measure may facilitate translational research that will help to broaden our understanding of school readiness and achievement and inform educators, program officers, and policymakers on how best to prepare young children to be active participants in their own learning.

Acknowledgments

The authors express their thanks to the students and staff who assisted with data collection, the families who participated in the study, and Marion O'Brien who was instrumental in the planning and implementation of this study prior to her death. This research was supported by Grant 5R01HD071957 from the Eunice Kennedy Shriver National Institute of Child Health and Human Development (NICHD). The content is solely the responsibility of the authors and does not necessarily represent the official views of the NICHD or the National Institutes of Health.

A: Learning engagement coding scheme

A.1. Attention to instructions

This code concerns the child's attention to the examiner and materials while the task is initially being described.

(1) Child does not attend to examiner during instructions but fidgets and/or looks away throughout most of the time. When asked a question, child does not respond. Child appears to pay little or no attention to examiner's directions.

(2) During initial instructions, child appears bored or makes efforts to handle the materials in his or her own way without regard for the task being described by the examiner. Child may not respond to questions or may respond but without much interest.

(3) During initial instructions, child is sometimes involved and appears to be listening but is sometimes looking away or handling materials in his or her own way. Child does not ask questions or indicate verbally or nonverbally (nodding) that he or she is following the examiner's directions but wants to handle the materials (focus is on the materials rather than the examiner). If examiner asks questions, child responds to at least some of them.

(4) Child listens attentively to most of the examiner's instructions and watches the examiner's demonstration but may lose interest somewhat toward the end if instructions go on very long. Child answers questions or nods to indicate understanding but does not initiate conversation (does not ask questions or make independent comments about the task or materials).

(5) Child pays close attention and participates actively while instructions are given (asks questions, makes comments about the task or materials, engages with examiner). Child shows he or she understands by nodding, answering questions about the task, and/or manipulating

materials appropriately to demonstrate understanding. In Story task, child may solve the task while the instructions are being given.

A.2. On-task behavior

This code concerns the extent to which the child maintains focus on and active productive engagement with the task throughout the session. *The code is largely based on the amount of task time that the child is focused and involved*. Focus involves visual attention to materials and to the examiner if he/she is talking or the child is requesting help. Engagement with the task involves manipulation of materials in a way that would result in completing the task (putting the shapes into the template as opposed to standing them up on their sides; examining the picture cards as opposed to turning them over or putting them into a design that is not related to the story). The child does not have to be successful to be on-task; he or she must simply be working with some level of concentration and effort, even if his/her solutions are incorrect.

(1) Child does not focus on or engage with the task. Child may handle materials but does his/her own thing with them rather than working to solve the task presented.

(2) Child's focus on and engagement with the task is minimal and attention may be fleeting. There is little sustained involvement. Child may alternate focus on the task with doing his/her own thing with the materials.

(3) Child's focus on and engagement with the task is evident for about half the session, or the child is repeatedly distracted and has to be redirected on several occasions.

(4) Child focuses on and engages with the task for most of the time. There may be brief distractions or short periods of time when the child's attention appears to wander, but he or she returns to the task quickly.

(5) Child is focused and engaged for the entire time or essentially all of the time.

A.3. Enthusiasm/Energy

This code describes the *quality* of the child's involvement with the task. A child who is enthusiastic and energetic appears eager to try each problem as presented, leans forward, makes positive comments, or verbally expresses interest. A child may solve the task or portions of the task successfully but show little energy or enthusiasm—just seems to be going through the motions.

(1) Child does not engage with the task and seems largely bored and uninterested. Child is passive.

(2) Child's energy is low; he/she manipulates the materials but with little interest. Movements are slow; there may be long pauses between actions while the child looks at the table or focus is elsewhere.

(3) Child participates in tasks but does not appear enthusiastic; child appears to be following instructions or being compliant but without a lot of energy. Or, child may initially seem interested and energetic but then interest wanes during the last half of the session.

(4) Child shows an active interest in task when materials are first presented; reaches for materials or may express interest verbally ("Can I try that?"; "I can do that"). Child actively participates in

solving the tasks. Child maintains involvement and enthusiasm and may show some lowering of energy only if task becomes very difficult.

(5) Child's interest in task appears strong, and he or she may make positive comments ("This is fun"; "I like doing this"). Child begins efforts to solve each problem immediately and appears to be eager and ready for the next challenge once he or she has solved a problem. Child is an active and eager participant even when tasks are difficult. (The difference between (4) and (5) is qualitative—a child scoring 5 is consistently highly enthusiastic.)

A.4. Persistence

This code comes into play when the child has some difficulty with a task—it can be an easy part of the task but one the child has some trouble with (e.g., placing the two triangles into the square box so the lines don't show) or a more difficult component of the task (e.g., dividing two sets of picture cards into two stories). Persistence is coded at whatever level or stage of the task is needed by the child. If child never has difficulty (completes all segments of the task correctly), score 5.

(1) Child never makes an effort to solve the task or gives up as soon as a task becomes at all difficult. May switch to manipulating materials in own way, trying to talk with the examiner about something other than the task, whining ("I can't do it"), asking to do something else, or simply sitting back and doing nothing.

(2) Child is satisfied with an incorrect solution and appears to have no interest in correcting errors or trying again. May shrug shoulders if told solution is incorrect or just take the whole thing apart (remove all the Tangrams from the template, push the story cards away) in haste.(3) Child sometimes shows efforts to fix incorrect solution or solve a tough problem but gives up and appears to make no effort on at least one task until examiner redirects. May try to get examiner to solve the problem for him or her rather than using suggestions or trying on his or her own.

(4) Child makes repeated attempts to solve a difficult task or consistently remains focused when task is hard. May briefly appear to be discouraged on a task but reengages quickly without examiner intervention. If child asks for help on a difficult problem, he or she may disengage slightly, waiting for the examiner to solve the problem.

(5) Child maintains focus throughout tasks, even when they are difficult. May seem to increase concentration when task is difficult, or simply takes the difficulty in stride. Works carefully and is clearly trying to solve the problem. Child may ask for help but continues working at the same time (doesn't rely on examiner to solve the problem).

A.5. Monitoring progress/Strategy use

This code involves the extent to which the child is aware of his or her own progress toward solving the task, can recognize when there is a problem that is preventing a correct solution, is able to use problem-solving strategies, and can use examiner's suggestions effectively.

(1) Child makes minimal or no effort to solve the task. Comments or suggestions by the examiner make the child confused or cause him or her to withdraw.

(2) Child moves materials about but either seems not to understand what a solution would involve or is not interested enough to work on a solution. May not appear to be concerned about whether a solution is correct or not. (Moves picture cards around without really examining them; places Tangram blocks on template carelessly.) Or, child may appear to be trying but seems to be unaware of how to solve the problem (on Tangrams, places shapes on the page but does not appear to recognize they do not fit in the lines; arranges picture cards in some configuration that does not fit the template). Comments or suggestions by the examiner are not attended to or used by the child to solve the task. Child may not seek help or may say "No" when asked if he or she needs help.

(3) Child appears to be trying to solve the task, but if his or her initial solution does not "work," he or she takes the whole thing apart and then appears to start over completely rather than identifying the specific problem and solving it. May keep doing the same thing over several times (continuing with the same error such as not placing the parallelogram correctly; putting the picture cards back in the same order) even when this does not solve the task. If the child asks for help, is not able to identify the specific problem where help is needed. When the examiner makes comments or suggestions, the child may appear upset and may seem reluctant to keep trying (leans back in chair away from task; simply looks at examiner or materials without trying to fix the problem).

(4) Child recognizes when a problem exists and focuses his or her attention on the portion of the task that is the problem (flipping or rotating a shape that does not fit; picking up a picture card to look at it more closely; in Tangrams, checking to see which shapes do not fit inside the lines). Child appears to be strategic in solving problems (does parallelogram first or last; spreads story cards out on table rather than stacking them). If child runs into a problem and takes task apart to start over, he or she solves it quickly on the second try, making it appear that the child has identified the problem and was able to solve it. If the child asks for help, can identify where help is needed (by pointing to the troublesome shape or card or asking more specifically what he or she needs help with). Responds to examiner's comments or suggestions by trying to fix the problem (in Story task, if told cards are not in the right order, reorders them even if the new solution is not correct; in Tangrams task, can point to the shape that is not correct). May occasionally "check in" with examiner by looking toward the examiner as if to see if his or her own assessment of progress is reflected in the examiner's response.

(5) Child is clearly aware of errors (stops activity, shows change of facial expression, looks closely at the portion of the task that is creating a problem, may look questioningly at the examiner) and makes a focused attempt to correct the error. As in (4), child can identify where help is needed. Throughout the task, child tries alternative solutions rather than repeating errors. If child finds a solution that works for one part of the task (flipping the parallelogram, identifying the end card or beginning card first), he or she applies that same solution in a later part of the session. If child works effectively throughout to solve problems without ever getting to a point where there is an obvious error, score 5.

A.6. Positive affect

The positive emotions to be coded are pleasure or enjoyment and interest. Pleasure or enjoyment is shown by a relaxed face and upturned mouth or smile. Interest is detected by widened eyes and focused attention. Sometimes a slight frown also indicates interest and positive concentration, but if the frown deepens and the eyes narrow, this indicates a transition into negative affect. A

low score on positive affect does not require expressions of negative affect but simply the lack of emotional indicators of enjoyment and interest. This code incorporates *both intensity and frequency* of positive affect.

(1) No clear emotional indicators of enjoyment or interest are shown during the session.

(2) Child shows interest or enjoyment briefly or a few times, but they are not intense and are not evident throughout the session. Child may smile briefly at completion of one segment of the task, for example, but then lapse back into a neutral expression.

(3) Child shows interest and/or enjoyment during about half the session but is neutral for about half the time. May share positive feeling of success with examiner once or twice by looking at the examiner with a positive expression or saying "I'm done" or "I did it" in a bright and positive way.

(4) Child is largely positive; shows interest and/or enjoyment during most or all of the session. Child smiles often; shares success or positive affect with examiner more than once or twice. Affect is largely moderate rather than intense.

(5) Child is highly positive throughout the entire session and shares positive feelings with examiner ("I didn't need help"; "I'm good at this"). Child smiles broadly and clearly enjoys success.

A.7. Negative affect

Negative affect may include frustration, anger, annoyance, sadness, and boredom. Negative affect is shown through facial expressions involving frowning, narrowing of the eyes, or a dejected look or by negative arousal and agitation. A low score on negative affect does not require expressions of positive affect but simply the lack of emotional indicators of anger, frustration, or sadness. This code incorporates both *intensity* and *frequency* of negative affect.

(1) No negative affect is displayed.

(2) Child may have one or two episodes of negative affect about the task, but they are brief and low in intensity.

(3) Child shows several separate episodes of low-intensity negative affect, or mild negativity persists throughout a portion of the session. Negative affect is about the task, not about the situation, the physiological equipment, or the examiner's comments. Child may express a desire to stop the task ("I don't like this"; "When can we play a game?").

(4) Child appears annoyed, angry, or upset throughout much of the session. Or, child may appear very bored or sad. Child frowns deeply, whines, and/or gets frustrated or upset easily and quickly, even early in the session when the task is not difficult. Child's requests to stop the task are repeated more than once.

(5) Child's negative affect is intense for at least part of the time and continues throughout the session. Child whines throughout or continuously asks to stop or do something else.

References

Adler, F., & Lange, G. (1997, April). Children's mastery orientations and school achievement in the elementary grades. Poster presented at the biennial meeting of the Society for Research in Child Development. Washington, DC.

Andersson, H., & Bergman, L. R. (2011). The role of task persistence in young adolescence for successful educational and occupational attainment in middle adulthood. Developmental Psychology, 47, 950–960.

Appleton, J. J., Christenson, S. L., & Furlong, M. J. (2008). Student engagement with school: Critical conceptual and methodological issues of the construct. Psychology in the Schools, 45, 369–386.

Berhenke, A., Miller, A. L., Brown, E., Seifer, R., & Dickstein, S. (2011). Observed emotional and behavioral indicators of motivation predict school readiness in Head Start graduates. Early Childhood Research Quarterly, 26, 430–441.

Birch, S. H., & Ladd, G. W. (1997). The teacher–child relationship and children's early school adjustment. Journal of School Psychology, 35, 61–79.

Blair, C., & Diamond, A. (2008). Biological processes in prevention and intervention: The promotion of self-regulation as a means of preventing school failure. Development and Psychopathology, 20, 899–911.

Bulotsky-Shearer, R. J., & Fantuzzo, J. W. (2011). Preschool behavior problems in classroom learning situations and literacy outcomes in kindergarten and first grade. Early Childhood Research Quarterly, 26, 61–73.

Cleary, T. J., & Zimmerman, B. J. (2012). A cyclical self-regulatory account of student engagement: Theoretical foundations and applications. In S. L. Christenson, A. L. Reschly, & C. Wylie (Eds.), Handbook of research on student engagement (pp. 601–634). New York: Springer Science+Business Media.

Connell, J. P., Spencer, M. B., & Aber, J. L. (1994). Educational risk and resilience in African-American youth: Context, self, action, and outcomes in school. Child Development, 65, 493– 506.

Connell, J. P., & Wellborn, J. G. (1991). Competence, autonomy, and relatedness: A motivational analysis of self-system processes. In M. R. Gunnar & L. A. Sroufe (Eds.), Self processes and development: Minnesota Symposia on Child Development (pp. 43–77). Hillsdale, NJ: Lawrence Erlbaum.

Deci, E. L., Driver, R. E., Hotchkiss, L., Robbins, R. J., & Wilson, I. M. (1993). The relation of mothers' controlling vocalizations to children's intrinsic motivation. Journal of Experimental Child Psychology, 55, 151–162.

Denham, S. A., Bassett, H. H., Thayer, S. K., Mincic, M. S., Sirotkin, Y. S., & Zinsser, K. (2012). Observing preschoolers' social–emotional behavior: Structure, foundations, and prediction of early school success. Journal of Genetic Psychology, 173, 246–278.

Diamond, A. (2013). Executive functions. Annual Review of Psychology, 64, 135–168.

Duncan, G. J., Dowsett, C. J., Claessens, A., Magnuson, K., Huston, A. C., Klebanov, P., ... Japel, C. (2007). School readiness and later achievement. Developmental Psychology, 43, 1428– 1446.

Eisenberg, N., Fabes, R. A., Guthrie, I. K., Murphy, B. C., Maszk, P., Holmgren, R., & Suh, K. (1996). The relations of regulation and emotionality to problem behavior in elementary school children. Development and Psychopathology, 8, 141–162.

Eisenberg, N., Spinrad, T. L., Fabes, R. A., Reiser, M., Cumberland, A., Shepard, S. A., ... Thompson, M. (2004). The relations of effortful control and impulsivity to children's resiliency and adjustment. Child Development, 75, 25–46.

Finn, J. D., Pannozzo, G. M., & Voelkl, K. E. (1995). Disruptive and inattentive–withdrawn behavior and achievement among fourth graders. The Elementary School Journal, 95, 421–434.

Finn, J. D., & Zimmer, K. S. (2012). Student engagement: What is it? Why does it matter? In S. L. Christenson, A. L. Reschly, & C. Wylie (Eds.), Handbook of research on student engagement (pp. 97–131). New York: Springer Science+Business Media.

Fredricks, J. A., Blumenfeld, P. C., & Paris, A. H. (2004). School engagement: Potential of the concept, state of the evidence. Review of Educational Research, 74, 59–109.

Fredricks, J. A., & McColskey, W. (2012). The measurement of student engagement: A comparative analysis of various methods and student self-report instruments. In S. L. Christenson, A. L. Reschly, & C. Wylie (Eds.), Handbook of research on student engagement (pp. 763–782). New York: Springer Science+Business Media.

Frodi, A., Bridges, L., & Grolnick, W. (1985). Correlates of mastery-related behavior: A short-term longitudinal study of infants in their second year. Child Development, 56, 1291–1298.

Furrer, C., & Skinner, E. (2003). Sense of relatedness as a factor in children's academic engagement and performance. Journal of Educational Psychology, 95, 148–162.

Howse, R. B., Calkins, S. D., Anastopoulos, A. D., Keane, S. P., & Shelton, T. L. (2003). Regulatory contributors to children's kindergarten achievement. Early Education & Development, 14, 101–120.

Janus, M., & Duku, E. (2007). The school entry gap: Socioeconomic, family, and health factors associated with children's school readiness to learn. Early Education & Development, 18, 375–403.

Jimerson, S. R., Campos, E., & Greif, J. L. (2003). Toward an understanding of definitions and measures of school engagement and related terms. The California School Psychologist, 8, 7–27.

Kagan, S. L., Moore, E., & Bredekamp (1995). Reconsidering children's early development and learning toward common views and vocabulary: National Education Goals Panel. Washington, DC: Diane Publishing.

Keltner, D., Haidt, J., & Shiota, M. N. (2006). Social functionalism and the evolution of emotions. In M. Schaller, J. A. Simpson, & D. T. Kenrick (Eds.), Evolution and social psychology (pp. 115–142). New York: Psychology Press.

Kochanska, G., Murray, K. T., & Harlan, E. T. (2000). Effortful control in early childhood: Continuity and change, antecedents, and implications for social development. Developmental Psychology, 36, 220–232.

Ladd, G. W., & Dinella, L. M. (2009). Continuity and change in early school engagement: Predictive of children's achievement trajectories from first to eighth grade? Journal of Educational Psychology, 101, 190–206.

Ladd, G. W., Buhs, E. S., & Seid, M. (2000). Children's initial sentiments about kindergarten: Is school liking an antecedent of early classroom participation and achievement? Merrill–Palmer Quarterly, 46, 255–279.

Lange, G., Mackinnon, C. E., & Nida, R. E. (1989). Knowledge, strategy, and motivational contributions to preschool children's object recall. Developmental Psychology, 25, 772–779.

Li-Grining, C. P., Votruba-Drzal, E., Maldonado-Carreño, C., & Haas, K. (2010). Children's early approaches to learning and academic trajectories through fifth grade. Developmental Psychology, 46, 1062–1077.

Mahatmya, D., Lohman, B. J., Matjasko, J. L., & Farb, A. F. (2012). Engagement across developmental periods. In S. L. Christenson, A. L. Reschly, & C. Wylie (Eds.), Handbook of research on student engagement (pp. 45–63). New York: Springer Science+Business Media.

Marks, H. M. (2000). Student engagement in instructional activity: Patterns in the elementary, middle, and high school years. American Educational Research Journal, 37, 153–184.

McClelland, M. M., Acock, A. C., & Morrison, F. J. (2006). The impact of kindergarten learning-related skills on academic trajectories at the end of elementary school. Early Childhood Research Quarterly, 21, 471–490.

McClelland, M. M., Acock, A. C., Piccinin, A., Rhea, S. A., & Stallings, M. C. (2013). Relations between preschool attention span–persistence and age 25 educational outcomes. Early Childhood Research Quarterly, 28, 314–324.

McClelland, M. M., Morrison, F. J., & Holmes, D. L. (2000). Children at risk for early academic problems: The role of learning-related social skills. Early Childhood Research Quarterly, 15, 307–329.

McDermott, P. A. (1999). National scales of differential learning behaviors among American children and adolescents. School Psychology Review, 28, 280–291.

McDermott, P. A., Fantuzzo, J. W., Warley, H. P., Waterman, C., Angelo, L. E., Gadsden, V. L., & Sekino, Y. (2011). Multidimensionality of teachers' graded responses for preschoolers' stylistic learning behavior: The Learning-to-Learn Scales. Educational and Psychological Measurement, 71, 148–169.

McDermott, P. A., Green, L. F., Francis, J. M., & Stott, D. H. (1999). Learning behaviors scale. Philadelphia: Edumetric and Clinical Science.

McDermott, P. A., Green, L. F., Francis, J. M., & Stott, D. H. (2000). Preschool learning behaviors scale. Philadelphia: Edumetric and Clinical Science.

McDermott, P. A., Rikoon, S. H., & Fantuzzo, J. W. (2014). Tracing children's approaches to learning through Head Start, kindergarten, and first grade: Different pathways to different outcomes. Journal of Educational Psychology, 106, 200–213.

McDermott, P. A., Rikoon, S. H., Waterman, C., & Fantuzzo, J. W. (2012). The preschool learning behaviors scale: Dimensionality and external validity in head start. School Psychology Review, 41, 66–81.

Mokrova, I. L., O'Brien, M., Calkins, S. D., Leerkes, E. M., & Marcovitch, S. (2013). The role of persistence at preschool age in academic skills at kindergarten. European Journal of Psychology of Education, 28, 1495–1503.

Morgan, G. A., Harmon, R. J., & Maslin-Cole, C. A. (1990). Mastery motivation: Definition and measurement. Early Education & Development, 1, 318–339.

Muthén, L. K., & Muthén, B. O. (2015). Mplus user's guide (7th ed.). Los Angeles: Muthén & Muthén.

Nesbitt, K. T., Farran, D. C., & Fuhs, M. W. (2015). Executive function skills and academic achievement gains in prekindergarten: Contributions of learning-related behaviors. Developmental Psychology, 51, 865–878.

Newmann, F. M., Wehlage, G. G., & Lamborn, S. D. (1992). The significance of sources of student engagement. In F. M. Newmann (Ed.), Student engagement and achievement in American secondary schools (pp. 11–39). New York: Teachers College Press.

Pekrun, R., & Linnenbrink-Garcia, L. (2012). Academic emotions and student engagement. In S. L. Christenson, A. L. Reschly, & C. Wylie (Eds.), Handbook of research on student engagement (pp. 259–282). New York: Springer Science+Business Media.

Pierce, K. M., Bolt, D. M., & Vandell, D. L. (2010). Specific features of after-school program quality: Associations with children's functioning in middle childhood. American Journal of Community Psychology, 45, 381–393.

Pierce, K. M., Hamm, J. V., & Vandell, D. L. (1999). Experiences in after-school programs and children's adjustment in first-grade classrooms. Child Development, 70, 756–767.

Pintrich, P. R., & De Groot, E. V. (1990). Motivational and self-regulated learning components of classroom academic performance. Journal of Educational Psychology, 82, 33–40.

Pintrich, P. R., & Zusho, A. (2002). The development of academic self-regulation: The role of cognitive and motivational factors. In A. Wigfield & J. S. Eccles (Eds.), Educational psychology: Development of achievement motivation (pp. 249–284). San Diego: Academic Press.

Reeve, J. (2012). A self-determination theory perspective on student engagement. In S. L. Christenson, A. L. Reschly, & C. Wylie (Eds.), Handbook of research on student engagement (pp. 149–172). New York: Springer Science+Business Media.

Reschly, A. L., & Christenson, S. L. (2006). Prediction of dropout among students with mild disabilities: A case for the inclusion of student engagement variables. Remedial and Special Education, 27, 276–292.

Rikoon, S. H., McDermott, P. A., & Fantuzzo, J. W. (2012). A unified theory of development: A dialectical integration of nature and nurture. School Psychology Review, 41, 272–294.

Rimm-Kaufman, S. E., Pianta, R. C., & Cox, M. J. (2000). Teachers' judgments of problems in the transition to kindergarten. Early Childhood Research Quarterly, 15, 147–166.

Schrank, F. A., & Woodcock, R. W. (2003). Woodcock-Johnson III Compuscore and profiles program (Version 2) [computer software]. Itasca, IL: Riverside.

Stipek, D. (2002). Good instruction is motivating. In A. Wigfield & J. S. Eccles (Eds.), Educational psychology: Development of achievement motivation (pp. 309–332). San Diego: Academic Press.

Vitiello, V. E., Greenfield, D. B., Munis, P., & George, J. (2011). Cognitive flexibility, approaches to learning, and academic school readiness in Head Start preschool children. Early Education & Development, 22, 388–410.

Voelkl, K. E. (1997). Identification with school. American Journal of Education, 105, 294–318.

Woodcock, R. W., McGrew, K. S., & Mather, N. M. (2001). Woodcock Johnson III. Itasca, IL: Riverside.

Zelazo, P. D. (2015). Executive function: Reflection, iterative reprocessing, complexity, and the developing brain. Developmental Review, 38, 55–68.

Zimmerman, B. J. (1990). Self-regulating academic learning and achievement: The emergence of a social cognitive perspective. Educational Psychology Review, 2, 173–201.